

Monitoring System User Acceptance Testing [November 28, 2023]

MONITORING SYSTEM USER ACCEPTANCE TESTING AGENDA

- Purpose
- Previous Items
- New Releases
- Guided Tour
- Follow up Assignments
- Q&A

MONITORING SYSTEM USER ACCEPTANCE TESTING PURPOSE



INITIATION & DISCOVERY

Define the scope of the project and timeline. Build and approve the project plan and schedule. Research and define the technical requirements and the business requirements. Receive approval on the user stories that will go into the development sprints.



DEVELOPMENT SPRINTS

Start development work to set up the system's infrastructure of the system and begin development on approved user stories. Short development cycles allow teams to develop, deploy, and iterate on their product with frequent feedback from stakeholders.



USER ACCEPTANCE TESTING (UAT)

In User Acceptance
Testing, business
stakeholders determine
whether an application
or feature fulfills its
purpose. Because
development is
happening in cycles,
testing happens more
frequently to ensure
that work is being
completed towards the
product's vision.



TRAINING

Hands-on sessions will be conducted to train the monitoring staff on the new Monitoring system prior to go-live. End users will be provided instruction resources in a variety of formats including documents, videos, and quick start guides.



DATA MIGRATION & GO LIVE

Data entry will be paused on ACME and historical data moved to the new Monitoring application. Once migrated, users will only need to use the new Monitoring application.



MONITORING SYSTEM USER ACCEPTANCE TESTING PREVIOUS ITEMS

Results:

- Confirmed complete Create Event LWIA Filter Pulling Back Incorrect Results
- Participant selection
- Participant dashboard
- View Event Information

Ready to Test:

#2594 File Upload – misspelled word

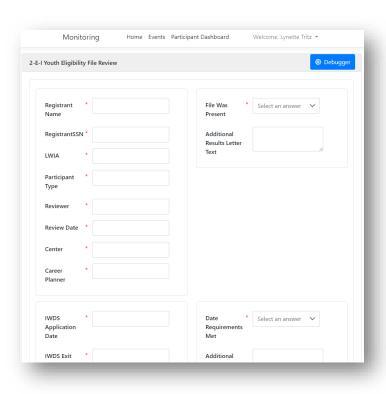
In Progress

- #2707 grantee filter does not work
- #2734 list grant number in more logical order



Instrument Questions first look

https://apps.illinoisworknet.com/Monitoring/worksheets



Initial preview of instrument worksheets are ready for review

Available:

- Initial Question Worksheets for Fiscal & Program Components.
- A few initial File Review sheets (Obligations, Youth Eligibility, Dislocated Worker Eligibility)

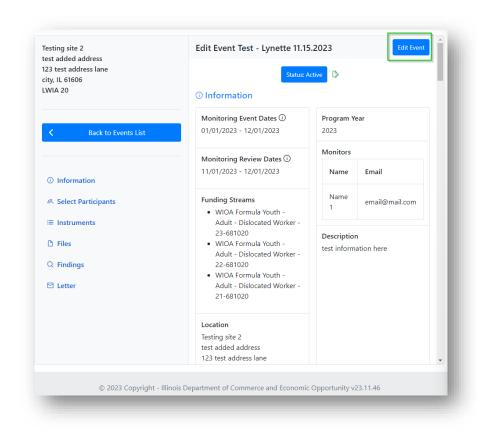
In Progress: Final formatting

- Some non-question data entry fields (Additional Results Letter Text & Notes)
- Some questions need updated to use text fields instead of dropdowns
- Limiting questions to current active wording
- Final spell check
- Saving data into worksheet



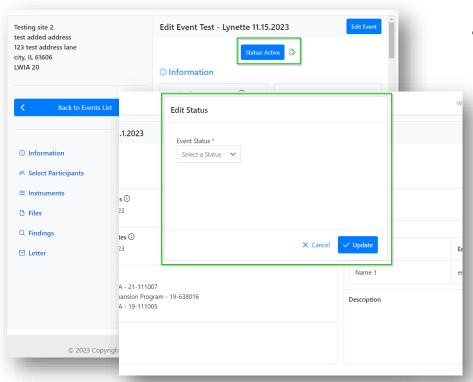
Edit Event

- After the initial event creation, the event can be edited
- Can be edited
 - Monitoring Event End Date
 - Monitoring Event Start
 Time (Known bug with time resetting)
 - OneDrive Link
 - Select Components
 - Event Monitors





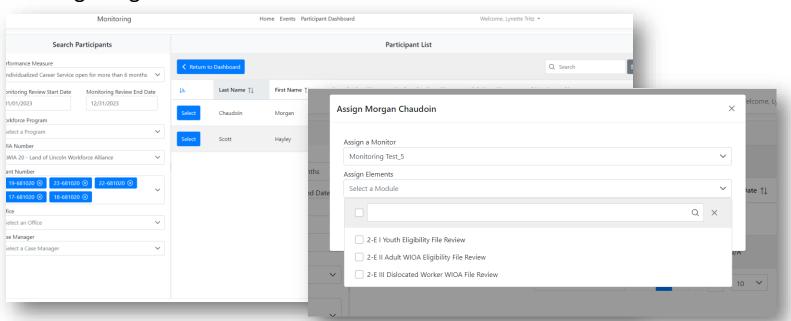
Event Status



- Event admin can change the status of an event
 - From Active to Closed
 - From Closed to Active

Participant Selection

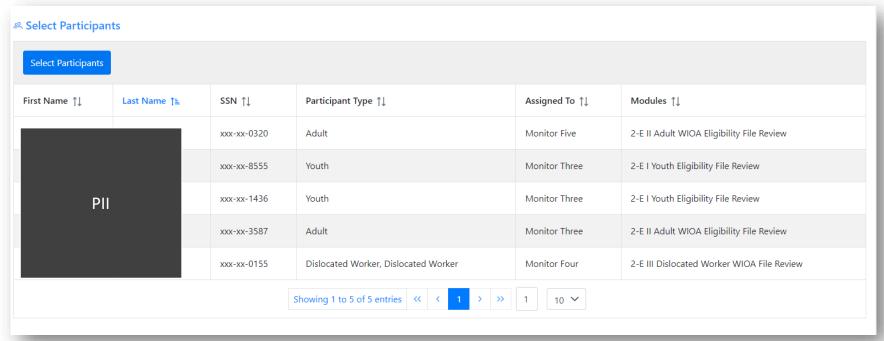
Filtering Assign Elements to relevant File Review Sheets





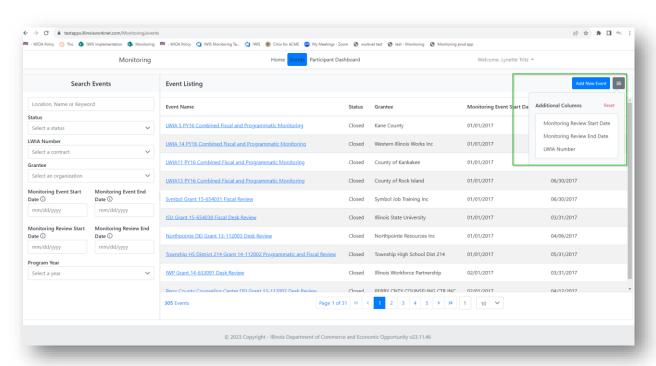
Participant Selection

Selected customers tied to event & display in table



Hamburger Icon

View Event Listing search decluttered and added selected additional columns



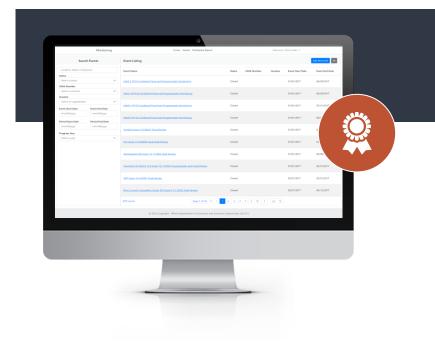
Align look and feel

Coloring, headers, buttons, and other styles are consistent throughout the application

File upload security

Every file uploaded is encrypted and scanned for viruses

MONITORING SYSTEM USER ACCEPTANCE TESTING GUIDED TOUR



LIVE DEMO

We will now provide a live guided tour of the new release features that you will be looking at as part of your assignment for this UAT session.

- **Event Search:** View a listing of all events and use the search and filter features to narrow down your list to find the event you are looking for.
- Monitoring Event Page: Each event has a monitoring event page that highlights the event information, selected participants, instrument, files, findings, and letters associated with the event.
- Create an Event: New events can be created by identifying the organization, event information, components associated with the event, and monitors associated with the event.

MONITORING SYSTEM USER ACCEPTANCE TESTING FOLLOW UP ASSIGNMENTS

Worksheet review

New Feature Testing

- Elizabeth
- Tony


Send feedback to lynette.tritz@siu.edu by December 12, 2023.

MONITORING SYSTEM USER ACCEPTANCE TESTING FOLLOW UP ASSIGNMENTS

Login Information:

Website URL - https://apps.illinoisworknet.com/Monitoring/ Role for Account Below - Super Admin Logins -

	Last Name A – C	Last Name D – M	Last Name N – Z
Username:	MonitoringTest_1	MonitoringTest_2	MonitoringTest_3
Password:	Password2016!	Password2016!	Password2016!





THANKS FOR VIEWING!

Contact us:

- 😯 342 Williams Lane, Chatham, IL 62629
- info@illinoisworknet.com

Follow us on:

- f https://www.facebook.com/illinois.worknet/
- @ilworknet
- https://www.linkedin.com/company/illinoisworknet

The Illinois workNet Center System, an American Job Center, is an equal opportunity employer/program. Auxiliary aids and services are available upon request to individuals with disabilities. All voice telephone numbers may be reached by persons using TTY/TDD equipment by calling TTY (800) 526-0844 or 711. This workforce product was funded by a grant awarded by the U.S. Department of Labor's Employment and Training Administration. For more information please refer to the footer at the bottom of www.illinoisworknet.com.