

# Monitoring System User Acceptance Testing [December 19, 2023]

# MONITORING SYSTEM USER ACCEPTANCE TESTING AGENDA

- Purpose
- Previous Items
- New Releases
- Guided Tour
- Follow up Assignments
- Q&A

# MONITORING SYSTEM USER ACCEPTANCE TESTING RESOURCES AND RECORDINGS











**FAQs and Announcements** 

#### **EVENT CALENDAR**

This event calendar includes kickoff webinars, Demonstrations, User Acceptance Testing (UAT) sessions, technical assistance webinars, in-person training,

CTRL+Click here for Monitoring Partner Page

# MONITORING SYSTEM USER ACCEPTANCE TESTING PURPOSE



INITIATION & DISCOVERY

Define the scope of the project and timeline. Build and approve the project plan and schedule. Research and define the technical requirements and the business requirements. Receive approval on the user stories that will go into the development sprints.



### DEVELOPMENT SPRINTS

Start development work to set up the system's infrastructure of the system and begin development on approved user stories. Short development cycles allow teams to develop, deploy, and iterate on their product with frequent feedback from stakeholders.



### USER ACCEPTANCE TESTING (UAT)

In User Acceptance
Testing, business
stakeholders determine
whether an application
or feature fulfills its
purpose. Because
development is
happening in cycles,
testing happens more
frequently to ensure
that work is being
completed towards the
product's vision.



#### **TRAINING**

Hands-on sessions will be conducted to train the monitoring staff on the new Monitoring system prior to go-live. End users will be provided instruction resources in a variety of formats including documents, videos, and quick start guides.



### DATA MIGRATION & GO LIVE

Data entry will be paused on ACME and historical data moved to the new Monitoring application. Once migrated, users will only need to use the new Monitoring application.



# MONITORING SYSTEM USER ACCEPTANCE TESTING PREVIOUS ITEMS

#### New:

#2979 – edit event can't get past step 1

#### **Results:**

- Confirmed complete Create Event LWIA Filter Pulling Back Incorrect Results
- Participant selection
- Participant dashboard
- View Event Information

### Ready to Test:

#2594 File Upload – misspelled word

### **In Progress**

- #2707 grantee filter does not work
- #2734 list grant number in more logical order sored by the Department of Commerce

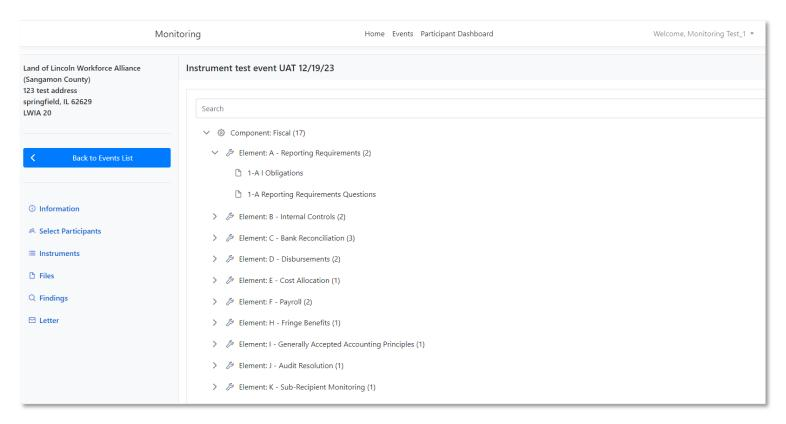


#### Roles

- You can log in with your normal username and password
- Available roles
  - Super Admin creates and edits events, opens and closes events, edits instruments, upload files, and download letters
  - State Staff view-only version of the application
  - Program Team Lead can select Participants, assign programmatic instruments to program monitors, complete instruments
  - Local Level Monitor Fiscal can complete Fiscal instruments, upload files, and download letters
  - Local Level Monitor Program can complete Program instrument, upload files, and download letters

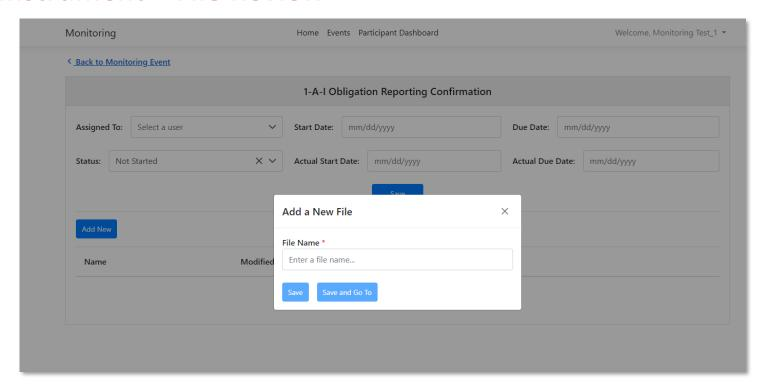


#### Instrument



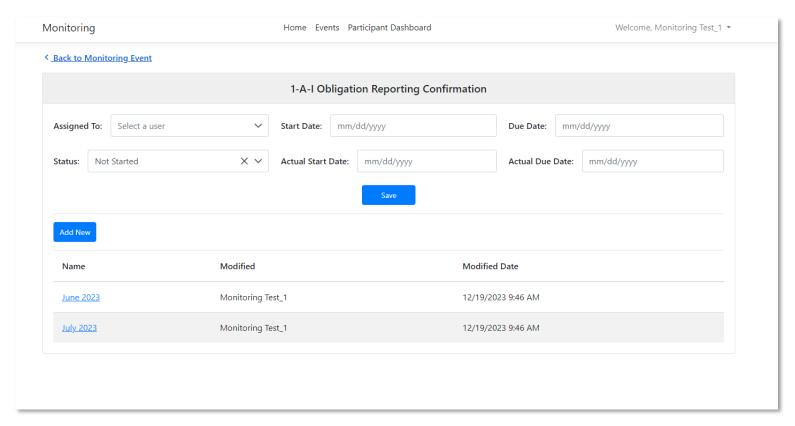


#### Instrument – File Review





#### Instrument – File Review



### MONITORING SYSTEM USER ACCEPTANCE TESTING

### **NEW RELEASES**

#### **Instrument File Review**

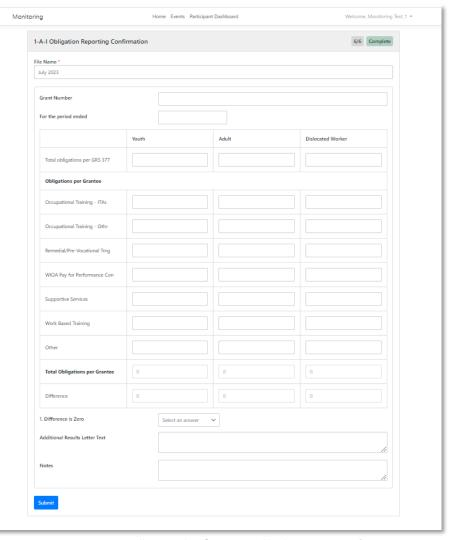
- File review modules can create multiple samples
  - Click on the file to enter
  - Click on Add new
  - Name and Save or Save and Go To

#### Available –

- Can create multiple samples
- See the number of elements that need to be completed
- Complete Instrument
- Use the submit button to save answers

#### In Progress

Assigning Instruments to monitors





### MONITORING SYSTEM USER ACCEPTANCE TESTING

### **NEW RELEASES**

### **Instrument Question Modules**

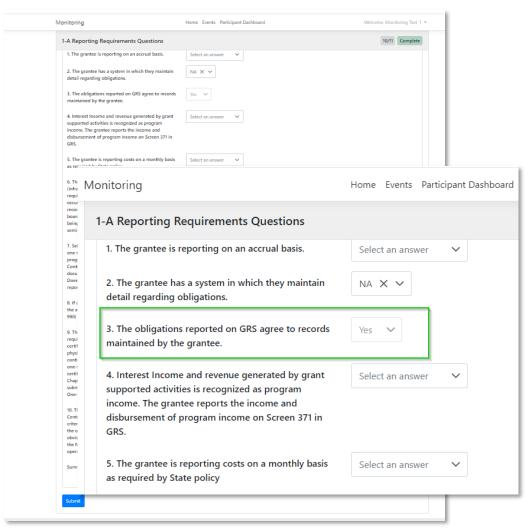
 Question worksheets can be completed

#### Available –

- Can see and complete the questions
- Answers from File Review modules are transferred to the question worksheet
- Can submit Question modules

#### In Progress

Assigning Instruments to monitors



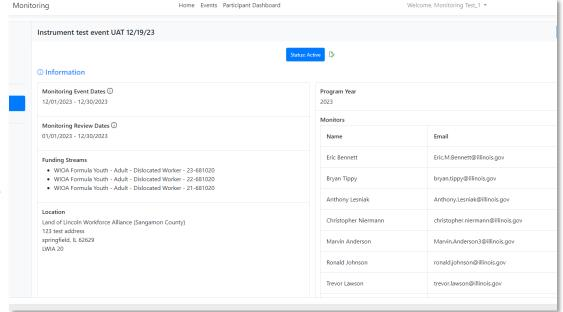


#### **Edit Event**

 After the initial event creation, the event can be edited

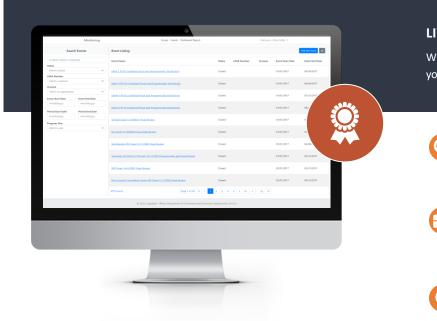
#### Can be edited

- Monitoring Event End Date
- Monitoring Event Start Time (Known bug with time resetting)
- o OneDrive Link
- Select Components (Known bug with adding component after initial save)
- Event Monitors





# MONITORING SYSTEM USER ACCEPTANCE TESTING GUIDED TOUR



#### **LIVE DEMO**

We will now provide a live guided tour of the new release features that you will be looking at as part of your assignment for this UAT session.

- **Event Search:** View a listing of all events and use the search and filter features to narrow down your list to find the event you are looking for.
- Monitoring Event Page: Each event has a monitoring event page that highlights the event information, selected participants, instrument, files, findings, and letters associated with the event.
- Create an Event: New events can be created by identifying the organization, event information, components associated with the event, and monitors associated with the event.



#### Roles

- You can log in with your normal username and password
- Testing website -

https://apps.illinoisworknet.com/Monitoring/events

\_\_\_\_

# MONITORING SYSTEM USER ACCEPTANCE TESTING FOLLOW UP ASSIGNMENTS

#### Create an event – Tamika

- Walk through a real event with subset of monitors in the following areas:
  - Create Event (Tamika)
  - Select Participants (Lead Monitor)
  - Download Annoucement Letter (Tamika or Lead Monitor)
  - Upload Files (All Users)
  - Complete Instrument (Lead and Local Monitors)



### Complete a fiscal instrument using your job function –

Monitors – Instrument file review sheets and question worksheets should preform like ACME.

<b>Event Name</b>	Lead Monitor	Monitors
Instrument Test 12/19/223	Eric Bennett	Eric Bennett, Anthony, Lesniak, Christopher Niemann
Instrument test event 2 12/19/23	Anthony, Lesniak	Eric Bennett, Anthony, Lesniak, Christopher Niemann
Instrument test event 3 12/19/23	Christopher Niemann	Eric Bennett, Anthony, Lesniak, Christopher Niemann

\_\_\_\_

# MONITORING SYSTEM USER ACCEPTANCE TESTING FOLLOW UP ASSIGNMENTS

### Complete a program instrument using your job function:

Lead Monitor – Select Participants for your Event for 1A, 1DW, 1Y by 12/22/2023 Monitors – Instrument file review sheets and question worksheets should preform like ACME.

Event Name	Lead Monitor	Monitors
Instrument test event 2 12/19/23	Levi Beerup	Marvin Anderson, Ronald Johnson, Trevor Lawson, Elizabeth Shrew
Instrument test event 3 12/19/23	Carmind Burns	Marvin Anderson, Ronald Johnson, Trevor Lawson, Elizabeth Shrew
Instrument test event 4 12/19/23	Tony DeAssuncao	Marvin Anderson, Ronald Johnson, Trevor Lawson, Elizabeth Shrew
Instrument test event 5 12/19/23	Matt Hillen	Marvin Anderson, Ronald Johnson, Trevor Lawson, Elizabeth Shrew
Instrument test event 6 12/19/23	Kristi Houston	Marvin Anderson, Ronald Johnson, Trevor Lawson, Elizabeth Shrew



\_\_\_\_

# MONITORING SYSTEM USER ACCEPTANCE TESTING FOLLOW UP ASSIGNMENTS

### Complete a program instrument using your job function -

Lead Monitor – Select Participants for your Event for 1A, 1DW, 1Y by 12/22/2023 Monitors – Instrument file review sheets and question worksheets should preform like ACME.

Event Name	Lead Monitor	Monitors
Instrument test event 7 12/19/23	Robin Kralman	Marvin Anderson, Ronald Johnson, Trevor Lawson, Elizabeth Shrew
Instrument test event 8 12/19/23	Martha McDermott	Marvin Anderson, Ronald Johnson, Trevor Lawson, Elizabeth Shrew
Instrument test event 9 12/19/23	Kristen Norvell	Marvin Anderson, Ronald Johnson, Trevor Lawson, Elizabeth Shrew
Instrument test event 10 12/19/23	Chelsea Qualls	Marvin Anderson, Ronald Johnson, Trevor Lawson, Elizabeth Shrew
Instrument test event 11 12/19/23	Bryan Tippy	Marvin Anderson, Ronald Johnson, Trevor Lawson, Elizabeth Shrew



### Complete a program instrument using your job function -

Lead Monitor – Select Participants for your Event for 1A, 1DW, 1Y by 12/22/2023 Monitors – Instrument file review sheets and question worksheets should preform like ACME.

Event Name	Lead Monitor	Monitors
Instrument test event 12 12/19/23	Simona Velazquez	Marvin Anderson, Ronald Johnson, Trevor Lawson, Elizabeth Shrew
Instrument test event 13 12/19/23	Carmela Wimberly	Marvin Anderson, Ronald Johnson, Trevor Lawson, Elizabeth Shrew




### **Assignments – Fiscal**

Element	Assigned Lead Monitor	Assigned Monitor
Fiscal Element A	Eric & Tony	
Fiscal Element B	Eric & Tony	
Fiscal Element C – Note: 1-C-II – Excess Cash is not available	Eric & Tony	
Fiscal Element D Note: 1-D I - Disbursements is not available	Eric & Tony	
Fiscal Element E	Eric & Tony	
Fiscal Element F	Eric & Tony	
Fiscal Element H	Eric & Tony	
Fiscal Element I	Eric & Tony	
Fiscal Element J	Eric & Tony	
Fiscal Element K	Eric & Tony	
Fiscal Element L	Eric & Tony	

### **Assignments – Programmatic**

Element	Assigned Lead Monitor	Assigned Monitor
Program Element A	Tamika C.	
Program Element B	Matt H.	
Program Element C	Robin K.	
Program Element D	Brayn T.	
Program Element E	Brayn, Levi, Carmind, Tony, Matt, Kristi, Martha, Kristen, Chelsea, Simona, Carmela, & Robin	Marvin Anderson, Ronald Johnson, Trevor Lawson, Elizabeth Shrew

# UAT ends 1/5/2024 First day in the new system 1/15/2024 ACME retires on 2/1/2024





### **THANKS FOR VIEWING!**

#### Contact us:

- 😯 342 Williams Lane, Chatham, IL 62629
- info@illinoisworknet.com

#### Follow us on:

- f https://www.facebook.com/illinois.worknet/
- @ilworknet
- https://www.linkedin.com/company/illinoisworknet

The Illinois workNet Center System, an American Job Center, is an equal opportunity employer/program. Auxiliary aids and services are available upon request to individuals with disabilities. All voice telephone numbers may be reached by persons using TTY/TDD equipment by calling TTY (800) 526-0844 or 711. This workforce product was funded by a grant awarded by the U.S. Department of Labor's Employment and Training Administration. For more information please refer to the footer at the bottom of www.illinoisworknet.com.